
Molteni & C

SINCRO — By UniFor design Studio Klass 2024



The result of the most innovative technologies in the world of furniture, Sincro sliding doors are proof of Molteni&C's technical expertise and constant striving for excellence. Characterised by mechanical precision and minimalist design, Sincro doors are perfect for both homes and offices, blurring the boundaries between contemporary living and working spaces.

DATASHEET

REGISTERED DESIGN

2025

1-

SINCRO— By UniFor Studio Klass 2024

FINISHES

Finishes components	sunrise oak	coffee oak	extra clear glass	pewter colour iris
door frame/cover/jamb	•	•		
door glass			•	
handle/ornamental profiles				•

TECHNICAL INFORMATION

Molteni & C

2-

5

CEILING / RECESSED TRACK

Black extruded anodized aluminium with black anodized aluminium cover made of wood veneer in sunrise oak or coffee oak finish.

SIDE WALL JAMB

Black extruded anodized aluminium with black anodized aluminium cover made of wood veneer in sunrise oak or coffee oak finish.

SLIDING DOORS / FIXED PANELS

Black extruded anodized aluminium frame covered with wood veneer in sunrise oak or coffee oak finish, with extra clear tempered glass th. 8 mm. Handle and ornamental profiles in raw satin-finish aluminium painted in Pewter Colour or Iris finishes.

COUNTER-FRAME FOR RECESSED COMPARTMENT

Galvanized iron sheet-metal frame.

DIMENSIONS

Sincro door application range:

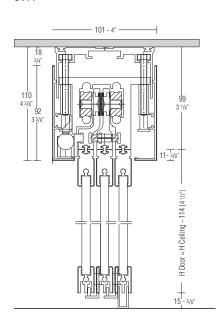
- Single-door composition: closable compartment opening from 1880 to 4855 mm
- Double-door composition: closable compartment opening from 3715 to 9965 mm
- Maximum height from floor to ceiling (external track) or false ceiling (recessed track) 3000 mm

DIAGRAMS FOR ATTACHING THE TRACK TO THE CEILING (VISIBLE)

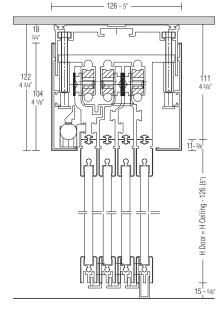
Notes

- Maximum height from floor to ceiling 3000 $\mbox{\sc mm}$
- Double openings can only be made by matching tracks of the same size.
- The anchors for attachment to the ceiling are not included.
- The Customer is responsible for verifying the load capacity of the ceiling where the doors are attached, given that the average weight of each door is 28 kg/m2. It is important to check the maximum load capacity at the point where the doors are open.

VERSION WITH FIXED PANEL \$111



S121



DATASHEET


REGISTERED DESIGN

SINCRO-

By UniFor Studio Klass 2024

DIAGRAMS FOR ANCHORING THE RECESSED TRACK FOR FALSE CEILING

- Maximum height from floor to false ceiling 3000 mm
- The Customer is responsible for verifying the load capacity of the ceiling where the doors are attached, given that the average weight of each door is 28 kg/m2. It is important to check the maximum load capacity at the point where the doors are open.
- Double openings can only be made by matching tracks of the same size.

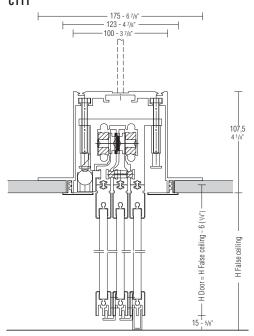


Molteni & C

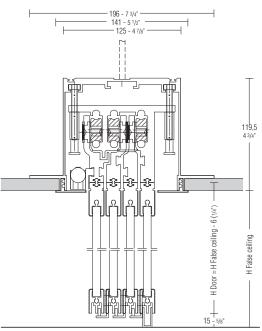
3-

5

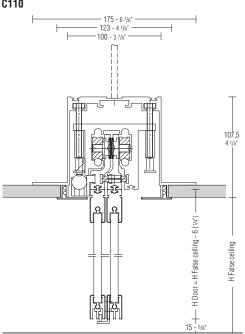
VERSION WITH FIXED PANEL C111



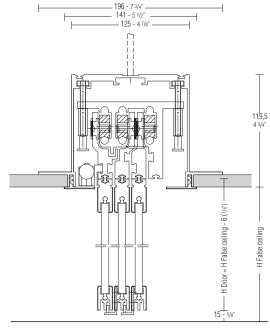
C121



VERSION WITH RECESSED COMPARTMENT C110



C120



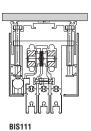
DATASHEET

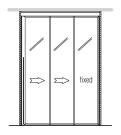
REGISTERED DESIGN

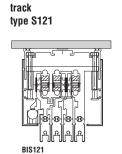
SINCRO— By UniFor Studio Klass 2024

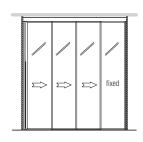
CEILING TRACKS

track type S111







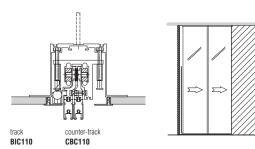


Molteni & C

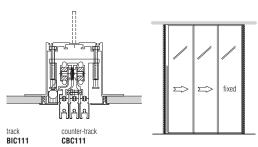
RECESSED TRACKS (FOR FALSE CEILING)

4—

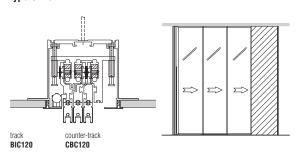
track type C110



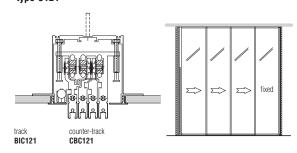




track type C120



track type C121



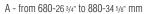
DATASHEET

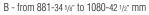
REGISTERED DESIGN

SINCRO-By UniFor Studio Klass 2024

SLIDING DOORS / FIXED PANELS







C - from 1081-42 $^{1/2}$ " to 1280-50 $^{3/8}$ " mm







Molteni & C

Without handle

A - from 600-23 5/8" to 800-31 1/2" mm

B - from 801-31 $^{1}/_{2}$ " to 1000-39 $^{3}/_{8}$ " mm

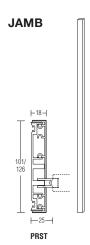
C - from 1001-39 $^{3}/8"$ to 1200-47 $^{1}/4"$ mm











COUNTER-FRAME FOR RECESSED COMPARTMENT

W 800-31 1/2"

A - from 600-23 5/8" to 800-31 1/2" mm

W 1000-39 3/8°

B - from 801-31 1/2" to 1000-39 3/8" mm

W 1200-47 1/4"

C - from 1001-39 $^{3}/8$ " to 1200-47 $^{1}/4$ " mm









DATASHEET

REGISTERED DESIGN