Molteni & C

LOGOS — VINCENT VAN DUYSEN 2024



Modularity, function and lightness. These are the main features of the first totally flexible modular living system from Molteni&C. Designed by Vincent Van Duysen, Logos is a highly customisable piece of furniture with infinite compositional options. Based on the concept of modular composition, its cleverly conceived juxtaposition of materials makes this system a combo of solid and transparent elements, thickness and slenderness. The result is a wide range of configurations, offering complete freedom of expression that satisfies different needs in terms of taste and function. The design introduces a new approach to furnishing interiors, characterised by the lightness of the vertical dividers and consequent composition modularity and aesthetics.

DATASHEET

REGISTERED DESIGN

2025

1—

FINISHES

Finishes

All finishes in the Logos project were chosen to allow for the utmost versatility in colours and materials, in full harmony with the product design and construction characteristics.

Any requests for finishes other than those listed below can be accepted only following confirmation of feasibility from the Molteni&C technical department.

Molteni & C

2-

12

finishes		matt lacquer colours	3D matt lacquer colours	wood	glossy lacquer colours	pewter colour / iris	transparent extra clear glass			mirror		black melamine	grey saffiano
components													
module back		•		•	•				•	•			
structure cover (under top)	front chain					•							
	panel											•	
side panel th 14 /	base th 40	•		•									
glass side panel th 14 / glass door	profile					•							
	glass						•	•					
wooden hinged door th 25 / drawer fronts th 25 / central shelf above drawer th 20		•	 excluding shlef 	•	•								
TV module back		•		•					•				
glass shelf th 8							•						
wooden shelf th 14		•		•	•								
glass shelf with profile th 14	profile					•							
	glass						•						
internal drawer unit		•		•									
single material top th 40 / TV module central shelf th 40		•		•							•		
top with frame th 40	frame					•							
	inserts	•		•							•		
metal base						•							
drawer interior													•

BC ch PE pas DN du PL pla NE bla AT ant SE mm SI stili DO dc AL clat MK m CZ lig SA sas RU ru PX pe RX co TO do PR pe BG bu LS lor	ne PL platinum RS sunrise oak inum NE black EU eucalyptus ck AT anthracite stard SI silica a DO dolomite grey lomite grey AL clay / MK moka CZ light blue grey to blue grey SA sand d RU ruby PX pewter colour veter colour RX copper TO dove grey ve grey PR petroleum blue BG burgundy gundy LS london sky SU stardust
--	--

BLEND fabric bark brown moss green olive green oxide orange vanilla

Stopsol glasses

transparent

bronze

Marble (matt finish) breccia capraia calacatta emperador dark Sahara noir black marquina red lepanto

DATASHEET

REGISTERED DESIGN

TECHNICAL INFORMATION

STORAGE UNITS

TOP

Chipboard panel covered in melamine facing.

FRONT CHAIN

Painted extruded aluminium, Pewter Colour or Iris.

SIDES IN WOOD FINISH

Medium-density fibreboard panel, TH 14 mm, covered with veneer in Coffee Oak, Black Oak, Sunrise Oak, Graphite Oak, Eucalyptus.

Molteni & C

3-

12

SIDE PANEL WITH MATT LACQUERED FINISH

Medium-density fibreboard panel, TH 14 mm, with melamine facing painted in the matt colours in the Molteni&C range.

SIDE PANEL AND GLASS DOOR WITH PROFILE

Painted extruded aluminium, Pewter Colour or Iris. Insert, TH 4 mm, in tempered glass, tempered stopsol bronze, tempered stopsol silver.

BASE - TOP - SHELF - DRAWER FRONTS - DRAWER COVER - BACK - TV MODULE BACK - DOOR - TOP INSERT FRAMES IN WOOD FINISH

Wood chipboard panel covered with wooden veneer: Coffee Oak, Black Oak, Sunrise Oak, Graphite Oak, Eucalyptus.

BASE - TOP - DRAWER FRONTS - DRAWER COVER - BACK - TV MODULE BACK - DOOR - TOP INSERT FRAMES IN MATT LACQUER FINISH

Wooden chipboard panel with melamine facing, painted in the matt colours in the Molteni&C range.

DOOR - BACK IN GLOSSY LACQUER FINISH

Wooden chipboard panel with melamine facing, painted in the glossy colours in the Molteni&C range.

SHELF IN GLOSSY AND MATT LACQUER FINISH

Medium-density fibreboard panel, with melamine facing painted in the colours in the Molteni&C range.

GLASS SHELF WITH PROFILE

Painted extruded aluminium, Pewter Colour or Iris. Insert of extra-clear tempered glass, TH 4 mm.

GLASS SHELF TH 8 MM

Extra-clear transparent tempered glass TH 8 mm.

BACK WITH MIRROR

Wooden particle board panel with melamine facing, with applied mirror, TH 4 mm.

BACK - FABRIC TV MODULE BACK

Wooden particle board with melamine facing covered with BLEND fabric.

DATASHEET

REGISTERED DESIGN

2025

TECHNICAL INFORMATION

TOP FRAME INSERTS IN MARBLE FINISH

Marble slab TH 20 mm: Breccia Capraia, Calacatta, Emperador Dark, Sahara Noir, Marquina Black, Lepanto Red in hydro oil finish, with water-repellent and stain-resistant treatment.

TOP TH 40 MM

Wooden chipboard panel with melamine facing, painted in the matt colours in the Molteni&C range or covered with Coffee Oak, Black Oak, Sunrise Oak, Graphite Oak, Eucalyptus wood veneer or with slabs or 45° marble: Breccia Capraia, Calacatta, Emperador Dark, Sahara Noir, Marquina Black, Lepanto Red in hydro oil finish, with water-repellent and stain-resistant treatment.

Molteni & C

DRAWER INTERIOR SIDES AND BOTTOM

Chipboard panel covered in melamine facing.

TV MODULE INTERNAL STRUCTURE

Wooden chipboard panel, TH 32 mm, with melamine facing.

4— 12

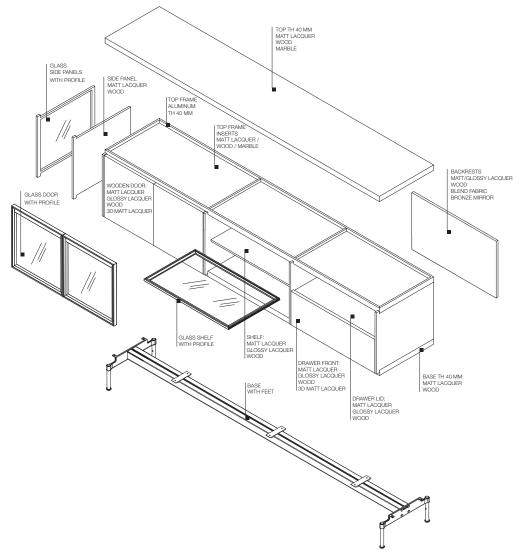
BASE WITH FEET

Painted aluminium tubes with painted die-cast aluminium feet, Pewter Colour or Iris. With plastic and Zamak floor support adjusters.

LIGHTING ELECTRICAL PARTS

All components comply with regulations and are certified as indicated on the individual parts.

STORAGE UNITS



DATASHEET

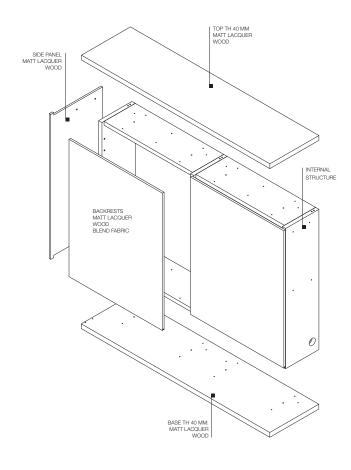
REGISTERED DESIGN

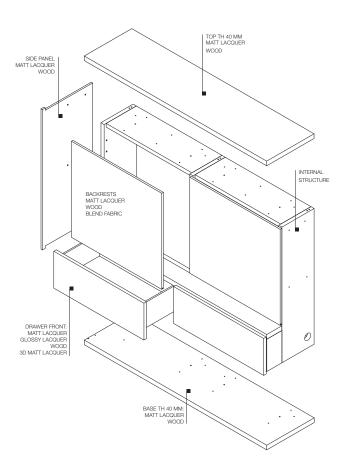
2025

STORAGE UNITS

Molteni & C

5—





DATASHEET

REGISTERED DESIGN

STRUCTURAL MODULARITY H 338 / 487 / 636

With these modules, compositions with height differences can be created without doubling the side panel.

Notes

No reductions of any kind are allowed. The following may not be used in hanging compositions:

- monochrome marble top th 40

- glass side panel

Maximum composition size with base 2934 mm

Modules with glass side panels can be closed with hinged doors and fitted with shelves.

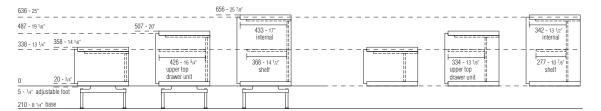
Side view

Molteni & C

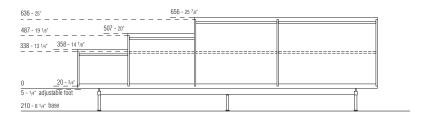
6—

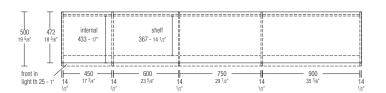
Floor-standing structures / Base

Wall-mounted structures



Front view / plan





DATASHEET

REGISTERED DESIGN

MODULARITY H 1230

In the 1230 height, a special element W 1800 is available for inserting a television: TV module.
The change in height is provided for by combining two compositions.

No reductions of any kind are allowed. The following may not be used in hanging compositions: - monochrome marble top th 40

- glass side panel
- internal drawer units

Maximum composition size with base 2934 mm

Modules with glass side panels can be closed with hinged doors and fitted with shelves.

Side view

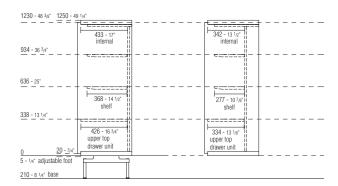
Molteni & C

7—

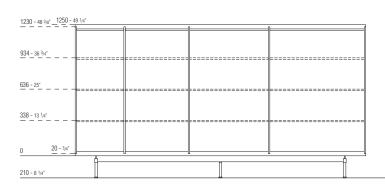
12

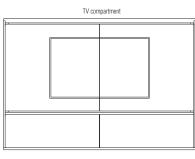
Floor-standing structures / Base

Wall-mounted structures




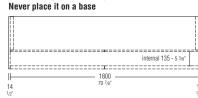
Front view / plan





The TV module is available only in the wall-mounted or floor-standing version with adjustable feet.





DATASHEET

REGISTERED DESIGN

TAPE COMPARTMENT / WIRE PASSAGE

Logos is designed to accommodate HI-FI systems both visibly in the open compartments and hidden in dedicated TAPE compartments. The sections below illustrate possible solutions.

Notes

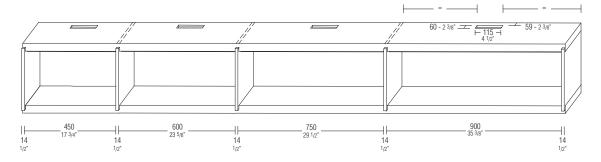
The position of the wire hole in the top is always at the centre of the underlying module to be wired, in both the monochrome version and the version with a metal frame.

Mirror and fabric back panels cannot be used with the TAPE compartment.


Wire hole position in the top

Molteni & C

8—



TAPE compartment sections / wire passage



DATASHEET

REGISTERED DESIGN

MODULARITY H 1230 - TV MODULE

The examples below show how the TV module makes it simple and functional to mount the TV (avoiding work on the walls) and connect HI-FI devices. The module provides integrated and elegant solutions in all living or dining areas.

Notes

The TV module is available only in the wall-mounted or floor-standing version with adjustable. Never place it on a base.

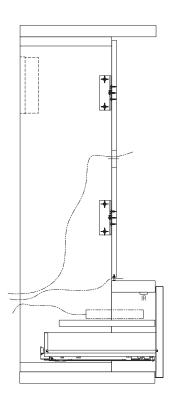
TAPE compartment sections / wire passage

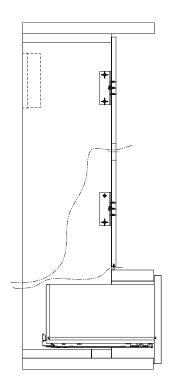
Molteni & C

Floor-standing / wall-mounted with TAPE compartment

Floor-standing / wall-mounted without TAPE compartment







DATASHEET

REGISTERED DESIGN

TV MODULE FOR FLOOR-STANDING COMPOSITIONS

In the Logos system, a TV module is available for mounting televisions up to 75 inches.

Two TV module versions are available:

- With lower drawers (TVs up to 65 inches) Open (TVs up to 75 inches)

The TV stand module can be used in the centre or to the side in combination with other modules, or individually, closed in with side panels.

No reductions of any kind are possible.

With TV modules, the change in height is provided for by combining two compositions.

The TV module cannot be placed on the metal base.
The version with lower drawers always includes a th 40 central shelf, available in the finishes of the top.

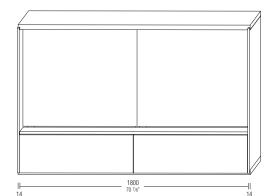
Not available with glass side panels.

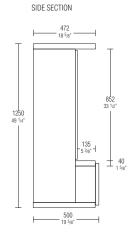
The TAPE compartment can be used in the drawers (as shown in the diagram on page 9), adding the price of the shelf and TV receiver.

Molteni & C

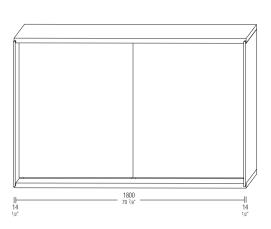
10-12

Version with lower drawers

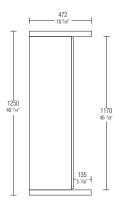




Open version



SIDE SECTION



DATASHEET

REGISTERED DESIGN

TV MODULE FOR WALL-MOUNTED COMPOSITIONS

In the Logos system, a TV module is available for mounting televisions up to 75 inches.

Two TV module versions are available:

- With lower drawers (TVs up to 65 inches)
- Open (TVs up to 75 inches)

The TV stand module can be used in the centre or to the side in combination with other modules, or individually, closed in with side panels.

Notes

No reductions of any kind are possible.

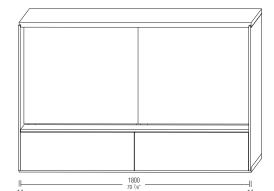
With TV modules, the change in height is provided for by combining two compositions. The version with lower drawers always includes a th 40 central shelf, available in the finishes of the top.

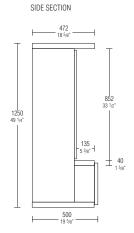
Not available with glass side panels. The TAPE compartment can be used in the drawers (as shown in the diagram on page 9), adding the price of the shelf and TV receiver.

Molteni & C

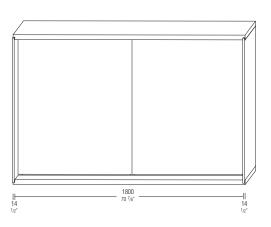
11-12

Version with lower drawers

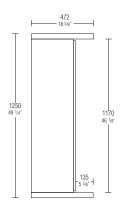




Open version



SIDE SECTION



DATASHEET

REGISTERED DESIGN

COMPOSITIONS

The Logos compositions must be completed with a finishing top. Two versions of top are available:

- Single material th 40
- Metal frame with inserts

The tops can be equipped with a wire hole in the same finish.

The position of the wire hole is always at the centre of the underlying module to be wired, in both the monochrome version and the version with a metal frame.

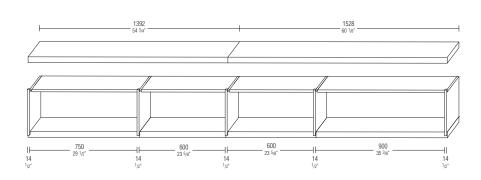
See options on page 8 for inserting the TAPE compartment.

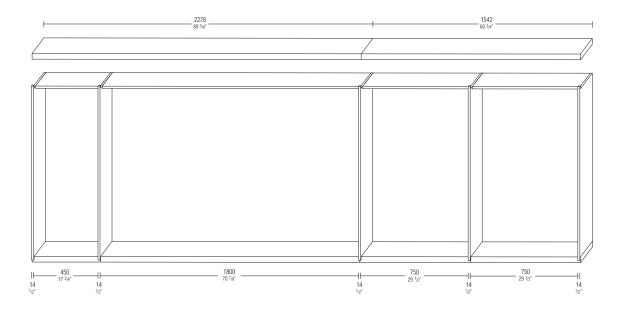
Notes

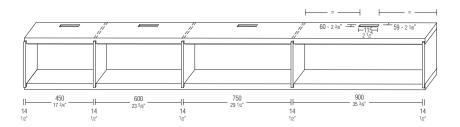
In both versions, the top is made of a single piece up to W 2934 mm. In compositions larger than W 2934 mm, the top must always be joined at a side panel. The joint should be made at the side panel closest to the centre of the composition. Due to the construction method, the joint in the frame version is visible only on the front edge. The single material marble top th 40 cannot be used in wall-mounted compositions.

Molteni & C

12—







DATASHEET

REGISTERED DESIGN

2025