Molteni&C

TIBEAU — GAMFRATESI 2025



The Tibeau bed celebrates solid wood as the main material, with a robust and bold design that connects to the historical legacy and strong craftsmanship of Molteni&C. A distinctive detail is the double headboard, shaped into a unique "T" form, giving the design personality and inspiring its name. The structural lines and design of the legs evoke historical and tribal elements, establishing a deep connection with the past. The structurales of the solid wood is balanced by the softness of the cushions, upholstered in premium, removable fabrics, offering superior comfort and a refined feel. The bed is completed with a bench at the foot, where the same structural and padded details create a visual harmony.

In case of customer slatted base and/or mattress, check the correspondence of the measurements with the standard ones in the price list.



This symbol shows that the product has removable upholstery. Only qualified personnel can remove the upholstery of some of our products. If this information is pertinent, it will be included in the warnings section.



1– 3

REGISTERED DESIGN 2025

and use of the product.

This symbol shows that the product is available on request in a fire resistant version that complies with the standards BS 5852 and TB 117-2013. The buyer is responsible for checking to make sure that the product is suitable and compliant with the requirements for the designated use and the current applicable laws and standards for the destination

Dimensions in centimeters and inches. The right to discontinue and make changes is reserved. This information is based on the latest product information available at the time of printing. TIBEAU – GAMFRATESI 2025

FINISHES

BED / BENCH FINISH solid wood stained: coffee oak

BED TECHNICAL INFORMATION

HEADBOARD In stained solid ash wood (Fraxinus excelsior) with supporting structure in painted steel.

Molteni&C

BED SURROUND In stained solid ash wood (Fraxinus excelsior) with supporting structure in painted steel and non-slip plastic floor supports.

HEADBOARD CUSHIONS Aluminium support and sterilized feather cushion. Cover in bonded velveteen.

2-REMOVABLE OUTER COVERS3(See attached card, specific for each cover).

BENCH TECHNICAL INFORMATION

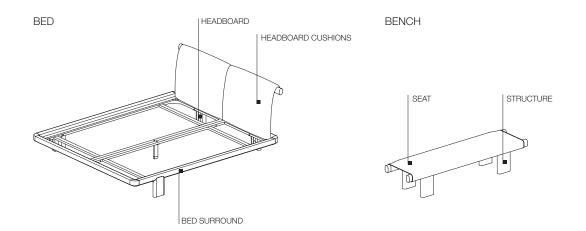
STRUCTURE In stained solid ash wood (Fraxinus excelsior). Support tips in plastic material.

SEAT

Plywood structure with shaped polyurethane padding and cover in bonded velveteen.

REMOVABLE OUTER COVERS (See attached card, specific for each cover).





DATASHEET

REGISTERED DESIGN 2025

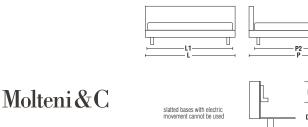
TIBEAU GAMFRATESI 2025

DIMENSIONS

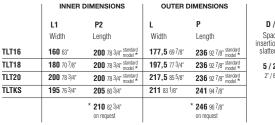
Notes

► Depth of 210 cm (82 3/4") (inner measurement) is also available on TLT16 - TLT18 - TLT20.

▶ Slatted bases with electric movement cannot be used.

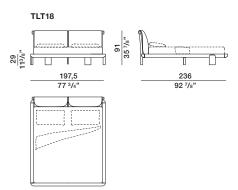






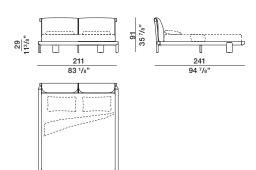
D / D1 Space for insertion of the slatted base 5/22.5 2" / 8 7/8"

bed taking a single slatted base or 2 individual slatted bases



bed taking a single slatted base or 2 individual slatted bases

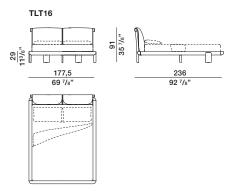
TLTKS



3-

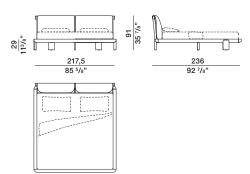
З

bed taking a single slatted base or 2 individual slatted bases



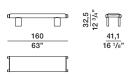
bed taking a single slatted base or 2 individual slatted bases

TLT20



bench





DATASHEET

REGISTERED DESIGN 2025